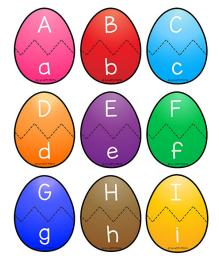
Fun with Mama

Egg Alphabet Letter Matching

Printable Easter Egg

Alphabet Letter Matching



Fun with Mama

Directions:

Print out on to card stock. Cut out each egg and then cut on the dotted line to separate the egg into two pieces.

Have your child or student match the uppercase and lowercase letters.

You can find me at:

- Fun With Mama http://www.funwithmama.com
- _ Instagram (A lot of our daily activity ideas are shown here.)
- Pinterest (I share my favorite activities and blogs.)
- Facebook Page (I share activities from around the web.)
- Google Plus

Join our new Private Facebook Group for more kids activities

Thank you for your support. - Nadia

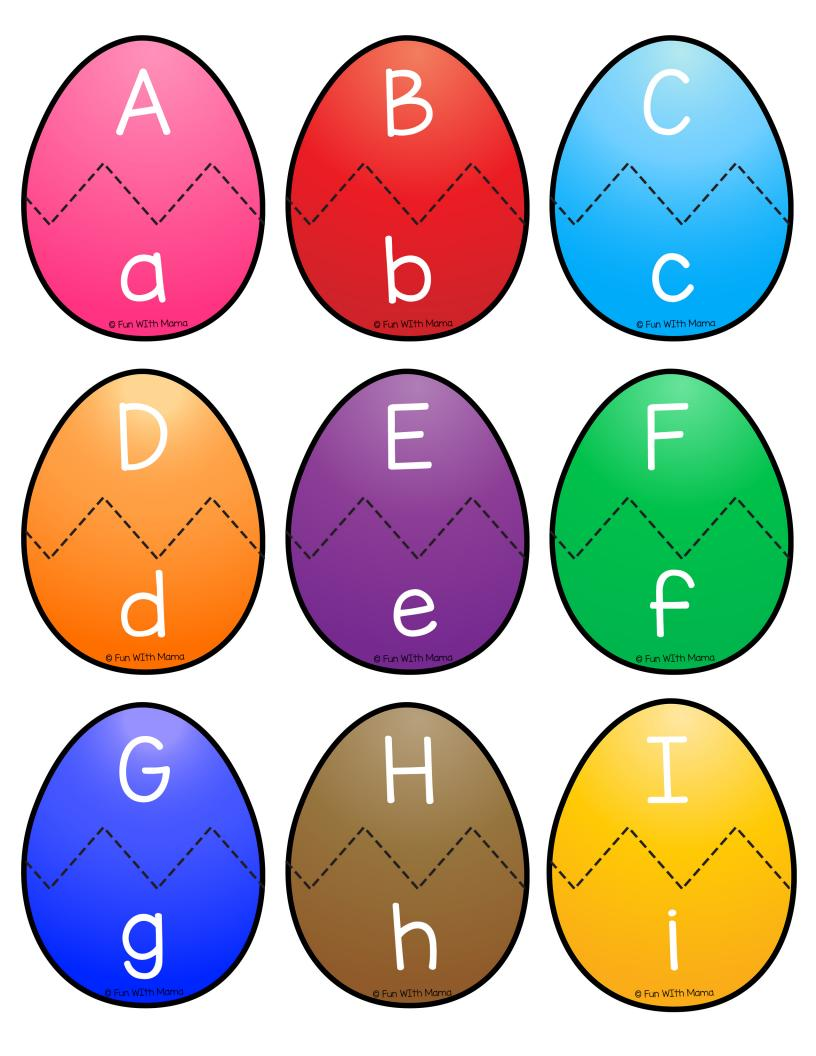
Terms of use:

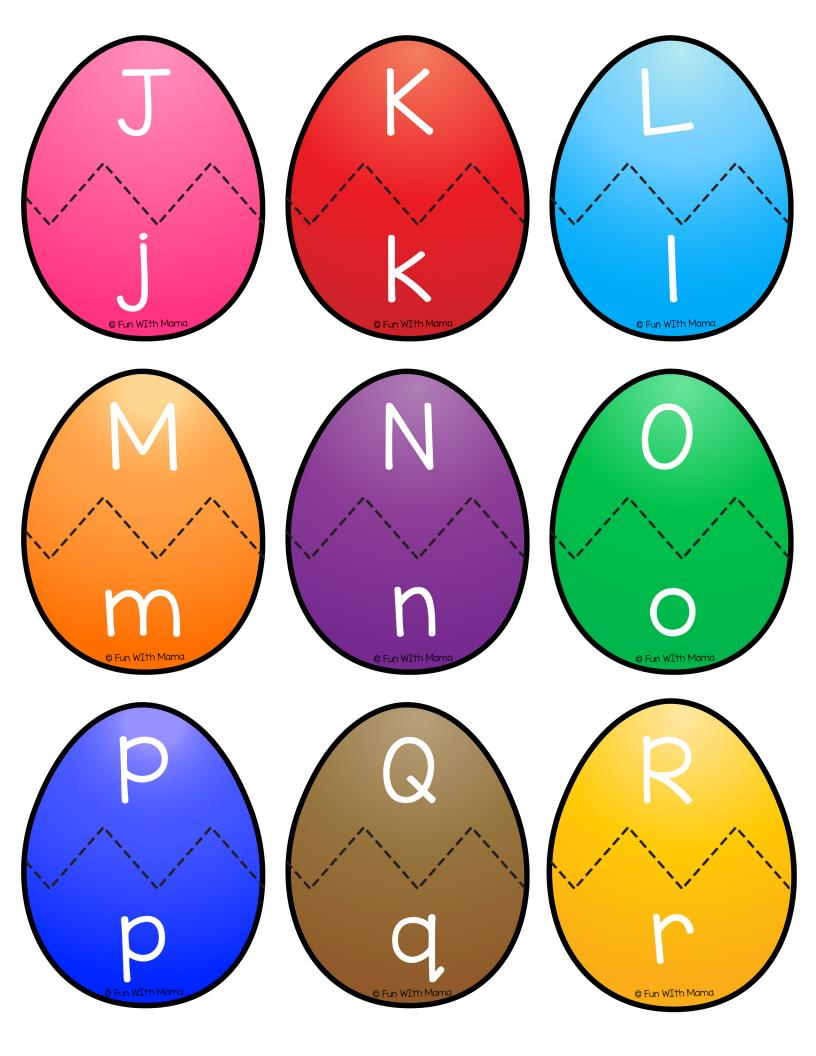
You may use this printable activity for personal use in your home or classroom. If you would like to share this with a friend or teacher please send them a link to the blog post.

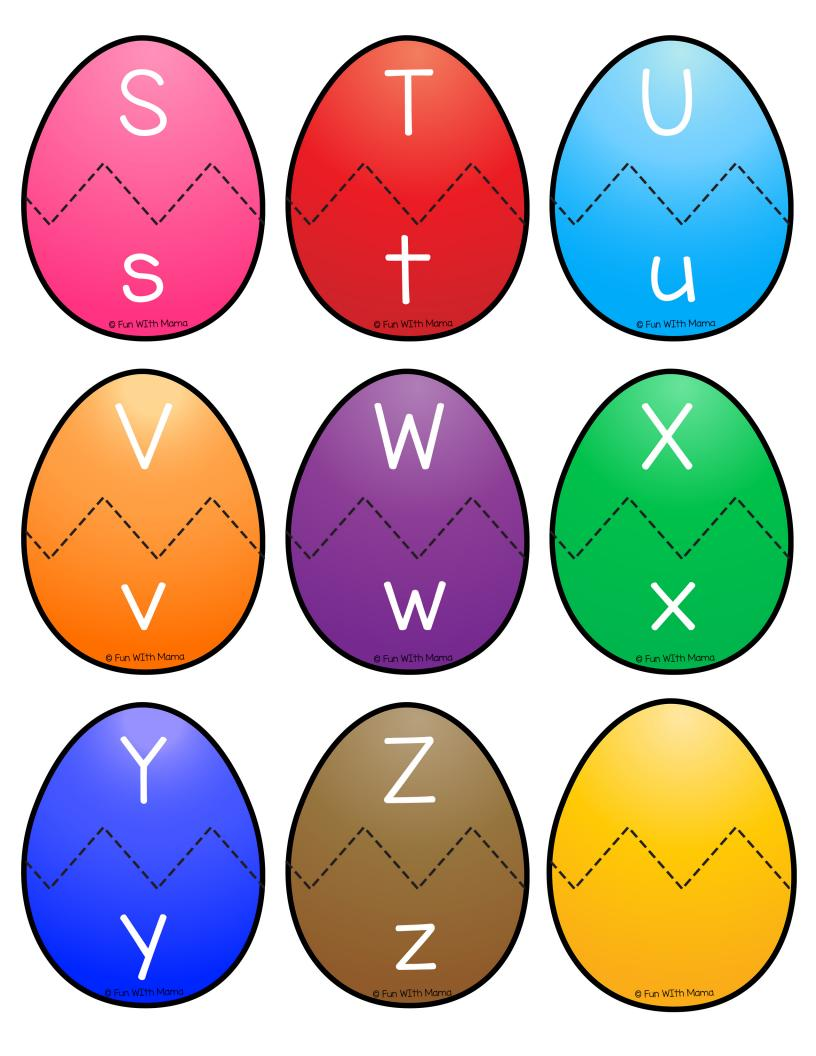
Please do not

- Pin or share directly to this file (without the blog post.)
- Alter my files or host them anywhere else.
- Forget to give credit to Fun With Mama or @funwithmama when posting it on your blog.
- Feel free to e-mail me any questions or comments at
- funwithmama@gmail.com. I LOVE connecting with my readers from all over the world.
- All downloads and/or printable's found on Fun With Mama are copyright © Fun With Mama. All Rights Reserved.


These printable activities were created by Nadia from Fun With Mama. © Fun With Mama







Check out these Alphabet letter activities:







Don't forget to check out my other prodcts in my TPT Store:









Check out my blog for free Clipart by: crafts and activities

Whimsy Clips

