

## Dig Up the Letter Tiles

© 2014 The Measured Mom<sup>TM</sup>, LLC

www.themeasuredmom.com

My blog has hundreds of free resources for parents and teachers...

### Click here for more free printables!

#### Thank you for respecting my Terms of Use.

#### You are welcome to...

- •download this file by visiting themeasuredmom.com.
- •save this file on your computer.
- •print as many copies as you'd like to use in your classroom, home, or public library.
- •share the link to the blog page where this printable can be found.
- •post online about the printable (for example—take a picture of your child or student using it), giving proper credit to themeasuredmom.com.

#### You may not...

- •download this file from any site other than themeasuredmom.com.
- •link directly to this pdf. Instead, link to The Measured Mom web page where this pdf is located.
- •claim this file as your own.
- •alter this electronic file.
- •sell or in any way profit from this electronic file.
- •print this file and then sell that printed copy to others.
- •store or distribute this file on any other website or another location where others are able to electronically retrieve it (for example: Dropbox, 4Shared, Mediafire, Facebook groups and forums, etc.).
- •e-mail this file to anyone or transmit it in any other fashion.

#### More legal stuff...


- •This file is for personal or classroom use only. By using it, you agree that you will not copy or reproduce this file except for your own personal, non-commercial use.
- •Modification of terms. I have the right to modify the terms of this Agreement at any time; the modification will be effective immediately and shall replace all prior Agreements.

### **Questions?**

If you have any questions, please feel free to email me directly at anna@themeasuredmom.com. I will do my best to respond promptly.



# Dig Up the Letters



Find the letters in the sensory bin, and place them on top of the correct picture.

Parents & Teachers: Provide small letter tiles, or write letters on glass gems using permanent marker.

© The Measured Mom®

www.themeasuredmom.com



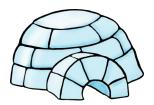




































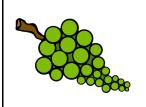












## Dig Up the Letters

| Find the letters in the sensory bin, and place them on top of the correct picture.  Parents & Teachers: Provide small letter tiles, or write letters on glass gems using permanent marker.  © The Measured Mom® www.themeasuredmom.com |     |  |  |  |
|--|-----|--|--|--|
|  |     |  |  |  |
|  |     |  |  |  |
|  | (:) |  |  |  |
|  |     |  |  |  |